System Requirements

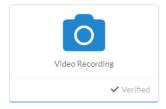
Problem

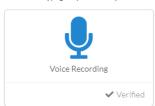
The System Requirements control is not verified at the "System Check 3/7" screen.

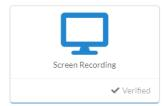
System Check 3/7

We are checking your system and environment. For some of the recording items we need your action, the system will guide you! For the starting session, all items must be verified. If there is any unverified item please press "Retry" for verifying again.

 $Please check the FAQ page if you have a problem. Let us know by {\it reporting the problem} if you can't solve it. \\$













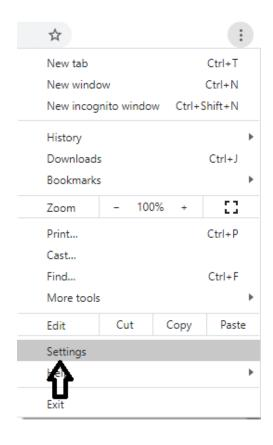




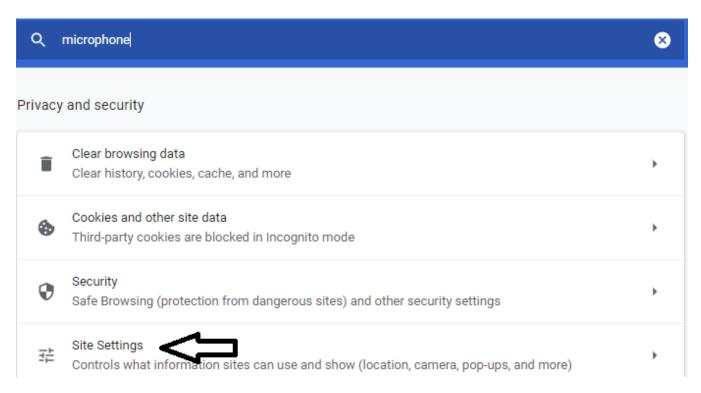


Solution

- 1- Please make sure you are not using a virtual microphone. Please click the link for watching the solution video or follow the instructions below.
 - Click the Chrome settings icon on the top right-hand corner
 - Open "Settings"



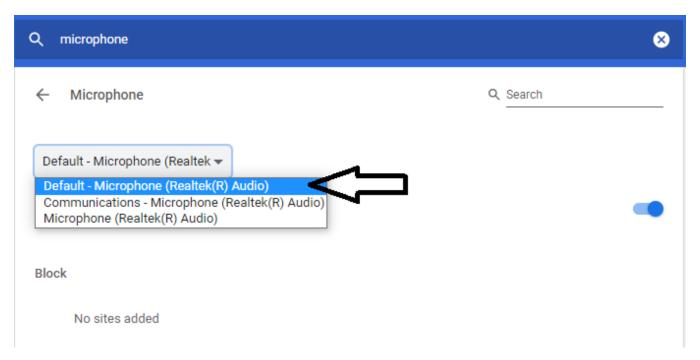
- Write "Microphone" in the search area
- Click "Site Settings"



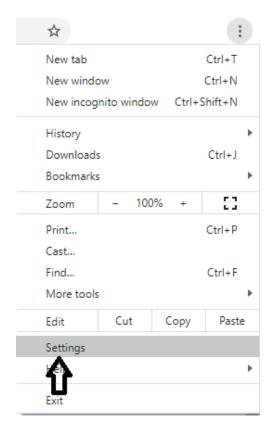
• Click "Microphone"



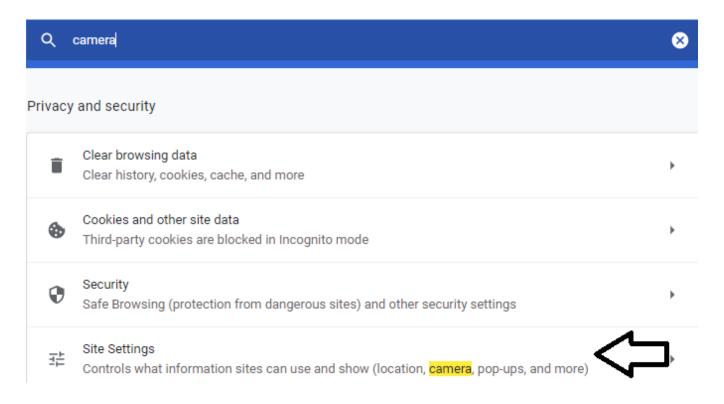
• Select "Default - Microphone"




- 2- Please make sure you are not using a virtual webcam. Please click the link for watching the solution video or follow the instructions below.
 - Click the Chrome settings icon on the top right-hand corner
 - Open "Settings"



- Write "Camera" in the search area
- Click "Site Settings"



• Click "Camera"



• Select the default option through the camera choices.



Related articles

- How do I create a support request?
- How can I create a new profile for Chrome?
- Frequently Asked Questions
- Webcam Problems / Windows
- Webcam / Audio Problems
- Microphone Problems
- How to install Witwiser Chrome?
- Screen Sharing Problem / Mac OS
- Screen Sharing Problems
- System Requirements
- Virtual Machine Problems
- Witwiser Chrome plugin installed, but I can not start the exam
- Webcam Problems / Mac OS
- How can I set the recommended settings of the Witwiser Chrome plugin?